SNOW DAY #2 - Pre-K, 3 Yr.

The following are skills we are working on in class. Please complete what you can. We-do understand if

The following are skills we are working on in class. Please complete what you can. We do understand if you are unable to complete the work assigned. No work needs to be turned in as these skills will be

revisited in the classroom upon returning to school.



**Jack Hartman: The Alphabet Song** 

https://www.youtube.com/watch?v
=lhX064AiyGg

Read aloud book:

**How to Catch a Snowman** 

https://www.youtube.com/watch?v =7VgpJP6VqhU Math:

**Build a Snowman 123 Counting Fun** 

https://www.youtube.com/watch?v=0u2KeB\_L u5I

Color, Count and Graph the Shapes on the Snowman
See attached

Art:

Color snowflake and cut it out-you can attach some string to the snowflake and use as a decoration on a door or window.

See attached

**Writing & Fine Motor Skills:** 

Cut and Paste Alphabet Match-Cut out lower case letter to match upper case letter and glue in correct space.

See attached

Winter Letter Tracing-Have your child use a marker or highlighter to trace the upper case letters.

See attached

PE & Music:

PE: Let's Move by Jack Hartmann

https://www.youtube.c om/watch?v=\_myZmniN Ngk

**Music: The Snow Song** 

https://www.youtube.c om/watch?v=JXeX28hOk dU Religion:

This Little Light of Mine

https://www.youtube.com/watch?v =RGWC6\_SjHKQ

Listen to the song and color the picture


See attached

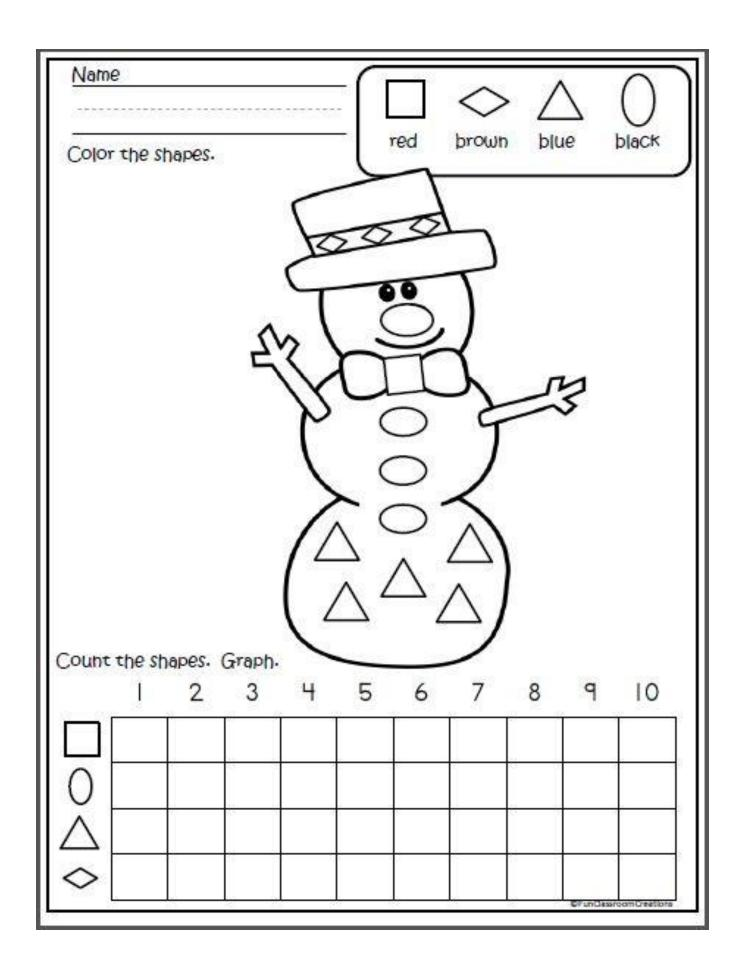



**Additional Resource:** 

Grab a large bowl and spoon. Go outside and fill your bowl with snow. Come back inside a play with your bowl of snow. This is a great sensory activity.

Name, Cut and Paste **Alphabet Match** Cut out the lowercase letters. Paste them by the matching uppercase letters. C Kool Kinder







Tealnotes.com

